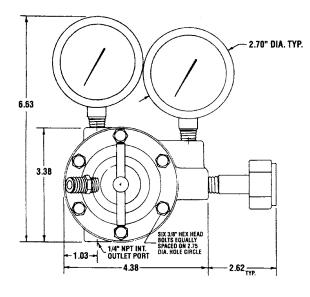
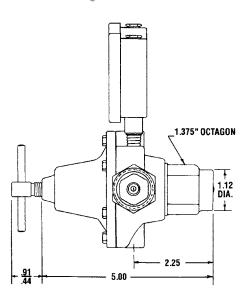
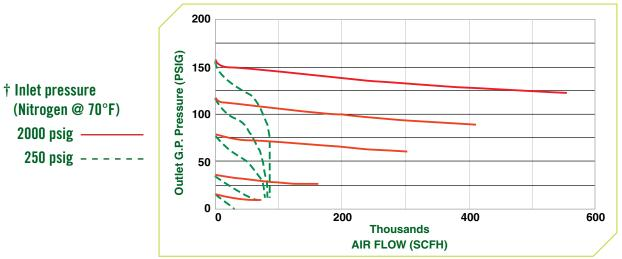


CRS100 Corrosion Resistant Electroless Nickel Plated Brass Regulator

CRS100 regulators are recommended for high purity, highly corrosive gas applications with restricted space requirements.







• Tested with outlet valve full open and outlet pressure taken at regulator L.P. gauge port.

CRS100

Corrosion Resistant Electroless Nickel Plated Brass Regulator

FEATURES	
Durable for Corrosive Gas	Body
Captured vent allows for remote venting of gas	Spring housing ca
Electroless nickel-plated brass body and sintered bronze filter	Diaphragm
Teflon lined stainless steel diaphragm	Nozzle
Monel nozzle	Seat
Precision High Purity Performance	Seals
Yoke connects diaphragm and seat block for instant response	Filter
Quality Components	
2.5" Stainless steel / Monel gauge	Maximum inlet pr
Installation Flexibility	Valve outlet
Multi-seat design with rotatable seat block	Temperature opera
Small size to meet space requirements	Helium leak integ
Options	Outlet pressure ra
Diffusion resistant, packless diaphragm shut-off valve	ТҮР
Outlet valve with Monel body, stem, tip and Teflon packing	High-purity corr

MATERIALS				
Body	Electroless Nickel-Plated Brass			
Spring housing cap	Electroless Nickel-Plated Brass			
Diaphragm	Teflon lined 316L Stainless Steel			
Nozzle	Monel			
Seat	PCTFE			
Seals	Viton			
Filter	Electroless Nickel-Plated Sintered Bronze			
SPECIFICATION				
Maximum inlet pressure	3000 psig (crs100) 1000 psig (crs110)			
Valve outlet	1/4" MNPT			
Temperature operating range	-20 to 160°F (-28 to 60°C)			
Helium leak integrity	1 x 10 ⁻⁶ scc/sec			

0-80 psig 0-160 psig

CRS100 SERIES

TYPICAL APPLICATIONS

High-purity, corrosive gas handling including
Boron trichloride/boron trifluoride
Carbonyl fluoride
Chlorine/chlorine trifluoride
Hydrogen bromide/hydrogen chloride/hydrogen fluoride
Nitrosyl chloride
Phosphorous pentafluoride
Silicon tetrafluoride
Sulfur tersfluoride

MODEL NO. SELECTOR GUIDE

CRS100 SERIES MODEL NUMBER SYSTEM

CRS1	00 - XXX	- XXX	- XXXX - XX	XXX
LINE FORGED BRASS	OUTLET PRESSURE	INLET CONNECTION	OUTLET CONNECTION	OPTIONS
CRS100	80 (2-160 psig)	CGA	4F 1/4" Female NPT	00 Bare Body
0-4000 psig inlet gauge	160 (10-160 psig)	330, 346, 350, 660, 705	4M 1/4" Male NPT	03 Compliance Certificate
CRS110		4F 1/4" Female NPT	4S 1/4" Tube Fitting	
0-1000 psig inlet gauge		4M 1/4" Male NPT	2S 1/8" Tube Fitting	
		4S 1/4" Tube Fitting	BV4M Needle Valve 1/4" Male NPT	
		Ũ	DK4F Diaphragm Valve 1/4" Female NPT	
			DK4M Diaphragm Valve 1/4" Male NPT	
			DK4S Diaphragm Valve 1/4" Tube Fitting	1
			DK2S Diaphragm Valve 1/8" Tube Fitting	